



Cancer Care Ontario 'Your Symptoms Matter - Prosta	te Cancer' Implementation Details2
About This Guide	3
Overview	3
Glossary	3
Audience	3
Organization	3
Background	4
Project Overview	4
Initial Site and Kiosk Configuration	5
Enabled by Site	5
Enabled by Kiosk	6
Triggering an EPIC Survey	8
Admin Portal Features using EPIC Assessment	9
Existing Features Available	9
Existing Features not Available	Error! Bookmark not defined.
New Features	9
Patient Portal Guide	10
Changes for Patients	10
Usability Features for Patients	16
Continuing Features for Patients	16
EPIC Patient Printout Guide	17
Overview	17
Reference to Document Template	Error! Bookmark not defined.
Heading 1	Error! Bookmark not defined.
Appendix A: EPIC Trigger Conditions	20

CCO 'Your Symptoms Matter' Implementation Details

This package is intended to be distributed to Primary Contacts at facilities planning to implement *Your Symptoms Matter* **EPIC** assessment into their clinics. As a part of the package, this guide has been created for providing detailed information on CCO's *Your Symptoms Matter* web application and enhancements made to it to accommodate the new **EPIC** assessment.

About This Guide

Overview

This guide outlines the changes to the *Your Symptoms Matter* tool as a result of the **EPIC** implementation and guides users in their interactions with the new assessment and its related features.

Glossary

The following terminology is used within this guide:

Term	Definition
CPAC	Canadian Partnership against Cancer
ESAS	Your Symptoms Matter – General Symptoms
EPIC	Your Symptoms Matter – Prostate Cancer
ISAAC	Your Symptoms Matter
PRFS	Your Symptoms Matter – Daily Activities
PREMs	Patient-reported experience measures
PROMs	Patient-reported outcome measures

Audience

Intended Users (Clerks, Nurses, Physicians, etc.)

This guide outlines content from both the Admin and Patient portals. It will assist users with configuring initial settings, daily operations and understanding the content of the printouts.

Organization

Table of Contents

Outlines the overall structure and content of this document and is hyperlinked for easy navigation to chapters or sections within the guide.

Chapters

Each chapter groups related information and is likely to have multiple sections and hyperlinks to other sections within the guide, as well as to external reference material in the *Your Symptoms Matter* Implementation Toolkit.

Background

Project Overview

Cancer Care Ontario's Interactive Symptom Assessment and Collection tool, newly named "Your Symptoms Matter", allows patients to assess and monitor their symptoms through an easy to use, standardized, secure, web-based application. Your Symptoms Matter allows patients to complete survey assessments electronically on a touch-screen kiosk at their local cancer centre, or from the convenience of their Internet-linked home computer. The assessments are then reviewed by the patients' care team which allows symptoms to be managed more effectively and facilitates appropriate care planning. Clinicians can access their patients' symptom information, regardless of where the patient has entered their scores and can track this information over time.

There has been a need identified to have the patients self-identify if they are prostate patients, and if they are on chemotherapy. This will help identify the correct assessment to be presented to the patient. A phased approached will be employed to release EPIC survey to all the sites.

The changes that will introduced as part of this release of Your Symptoms Matter are as follows:

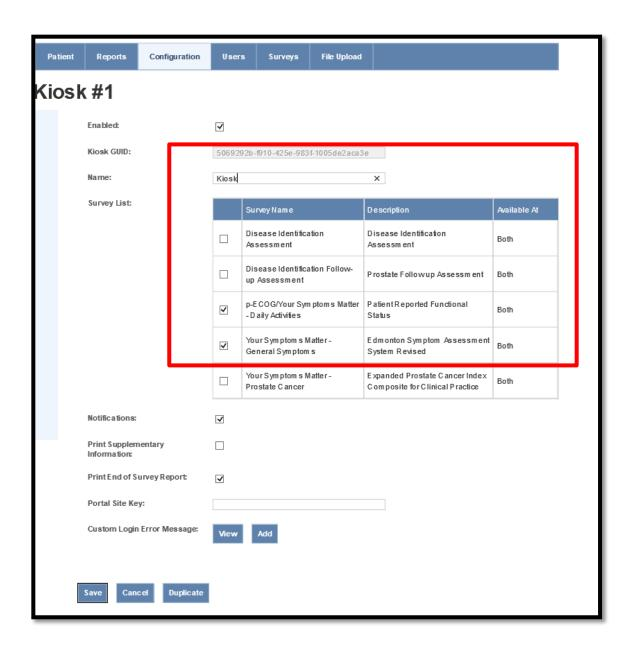
- EPIC survey with disease identification questions: This project involves adding three disease
 identification questions to identify if the patient is a prostate cancer patient and is taking
 chemotherapy treatment. Based on the answers, the patients will be presented with different
 surveys.
 - a. Patients prompted with EPIC will also get PRFS and if any additional surveys as set. The output will be a new report with both **EPIC +PRFS data.**
 - b. Patients prompted with PRFS, and if any additional surveys as set. The output will be only PRFS data.
 - c. Patients prompted with ESAS will also get PRFS and any other survey as set. The output will be the old report with both **ESAS + PRFS data.**
- 2. EPIC upload functionality for RCC sites will be provided to admin users.
- 3. HL7 ORU messages for EPIC survey will be provided for sites to send and receive EPIC symptom scores.
- 4. New question- Bloody stool question is added to the EPIC survey.
- 5. Name change of ISAAC and the surveys will be as follows:
 - ISAAC = Your Symptoms Matter
 - **ESAS** = Your Symptoms Matter General Symptoms
 - **EPIC** = Your Symptoms Matter Prostate Cancer
 - PRFS = p-ECOG/Your Symptoms Matter Daily Activities

Initial Site and Kiosk Configuration

Enabled by Site

By default, there should be no impact to sites and users until the **EPIC** questionnaire is scheduled to roll out at the site. Sites enabled with the **EPIC** survey will require a small amount of configuration to make the new assessment available for their patients.

The Your Symptoms Matter Application Team will make the new assessment available to sites only when they are scheduled to implement. Sites that have not yet implemented EPIC should not be impacted by the changes until it is their scheduled time. This configuration is made by the CCO Application Team and can be updated at any time. Sites that have the EPIC assessment enabled for their site will be able to view them from the Survey Tab.

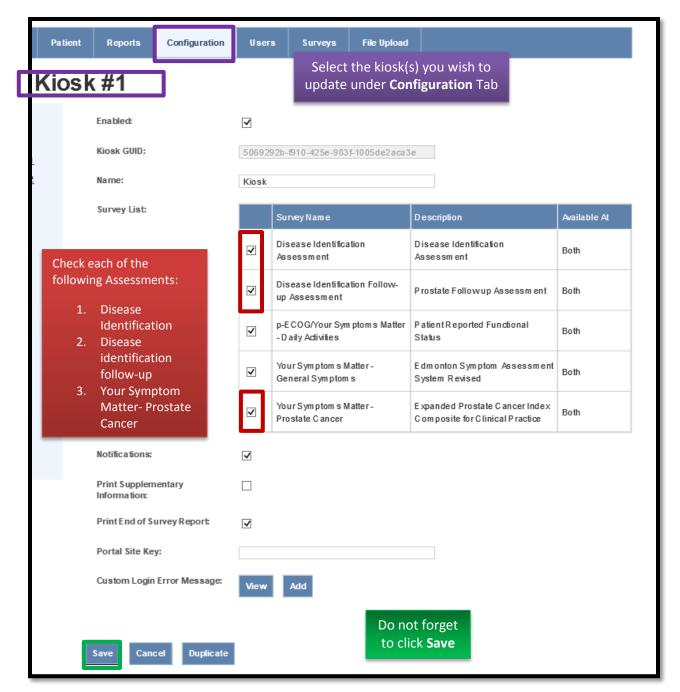


The assessment is available for Home and Kiosk currently for the testing environment to simplify testing. If you do not see these entries, please contact the *Your Symptom Matter* Application Team.

Enabled by Kiosk

As previously stated, unless configured intentionally, the **EPIC** assessment will not appear for patients. For that reason we require that the assessment be enabled on each of the kiosks that you wish to display the **EPIC** assessment.

To enable the assessments you must login as an Admin user and navigate to the **Configuration Tab**. The Admin user is the only role with access to this tab. If you do not see the tab, your user does not have sufficient access requirements.



Select the kiosk from the list of kiosks to the left or create a new kiosk. Once selected, you should see the kiosk name as a heading for the page. Under the kiosk configuration, you will be able to select the **3 new** assessments from the Survey List and save the changes. This must be repeated for each kiosk you wish to enable.

Triggering new surveys

The **EPIC** assessment will be triggered for patients who meet certain criteria. Some of these criteria will be evaluated based on a Patient's response to displayed questions while some criteria will already be available in the application due to the Patient's previous interactions with *Your Symptoms Matter*.

An **EPIC** survey will be displayed to Patients that fit the following criteria:

- 1. Are males
- 2. The main purpose of the visit is related to Prostate Cancer
- 3. Are not receiving chemotherapy
- 4. Have completed an **EPIC** assessment within 13 days but are feeling a change in their general sense of wellbeing

^{*}A visual flow detailing trigger conditions is attached as Appendix A.

Admin Portal Features using EPIC Assessment

Existing Features Available

EPIC may be managed in the same manner as existing assessments. Each of the provider portal features will become available for **EPIC** that are currently available for **IPEHOC**, **ESAS** and **PRFS**. This includes the following:

- 1. Notification email configuration based on patient input from the **Survey** tab. Please note that none will be configured by default.
- 2. Viewing/editing/printing/deleting past assessments from the **Patient** tab.
- 3. Various report generation from the **Reports** tab.

These features all preexist the introduction of the **EPIC** assessments and are referenced in the *Your Symptoms Matter* Admin User Guide in greater detail.

In addition the file upload feature is available for the EPIC survey

- 1. Manual input of assessments from the "Patient" tab
- 2. Manual bulk upload from the "File Upload" tab

New Features

There were no new management features implemented in the Admin Portal for managing the **EPIC** assessment.

Patient Portal Guide

Changes for Patients

Questions asked prior to assessment being triggered

All male patients using *Your Symptoms Matter* will be asked to answer **2 Pre-assessment questions** and potentially **a Follow-up question.** In conjunction with existing patient data already present in *Your Symptoms Matter*, the responses to these questions will manage the patients flow through the application and onto the **EPIC** assessment.

Pre-Assessment Question

When a male patient logs in to *Your Symptoms Matter*, the application checks if he has completed an **EPIC** assessment within 13 days.

1. If Patient has not completed last EPIC assessment within 13 days, or if it his first time, he is asked to respond to the following Pre-assessment question (Figure 1 and 2 below):

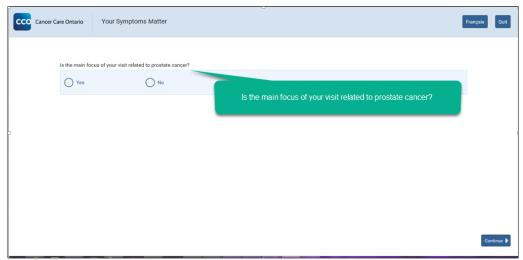


Figure 1

> A response of 'Yes' will present the patient with the next question (Figure 2 below)

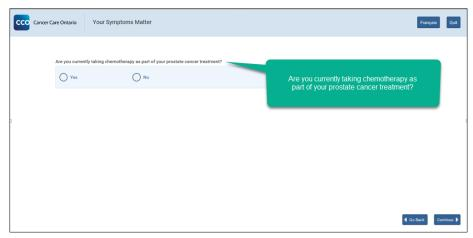


Figure 2

A response of 'No' will direct the patient to the home for the EPIC survey (Figure 3 below):



Figure 3

> A response of 'YES' will direct the patient to the home page for the ESAS survey (Figure 4 below):

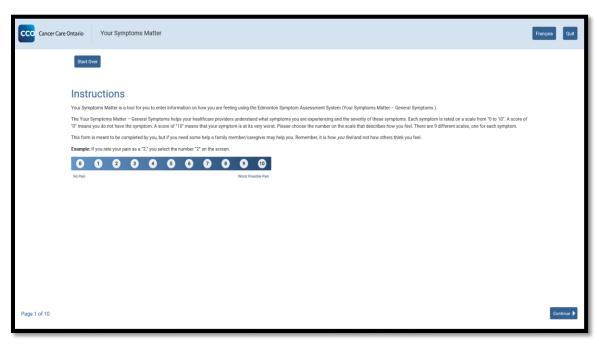


Figure 4

2. If Patient has completed an EPIC assessment within last 13 days, the Patient is asked to respond to the following Pre-assessment questions (Figure 5 and 6 below):

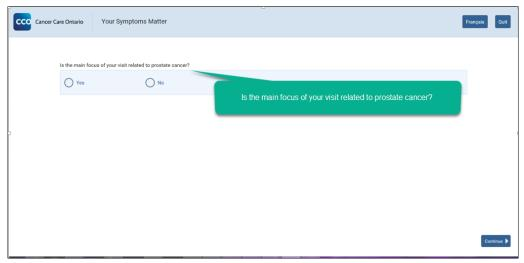


Figure 5

> A response of 'Yes' will present the patient with the next question (Figure 6 below)

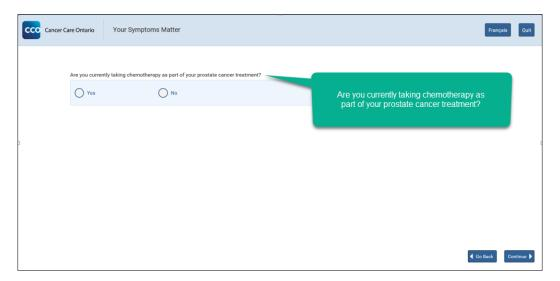


Figure 6

A response of 'No' will present the Patient with Follow-Up question (Figure 7 below):

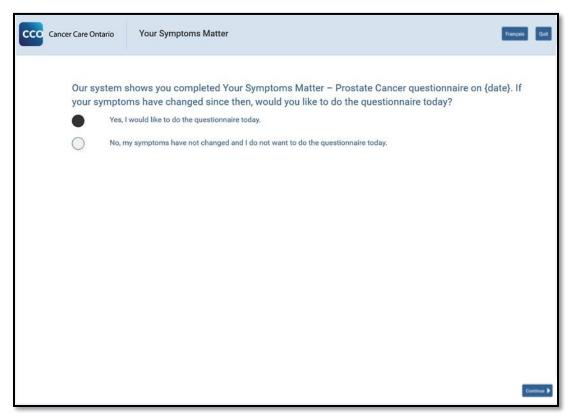
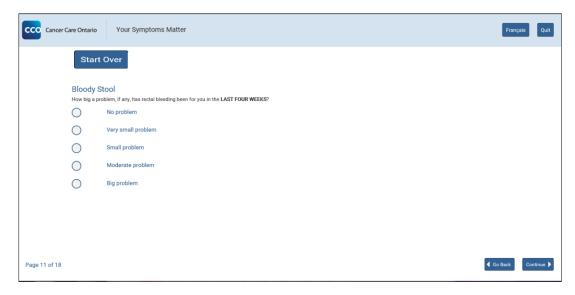


Figure 7

Depending upon the response provided, the Patient will either be redirected to the **EPIC** assessment home page or the **PRFS** home page.

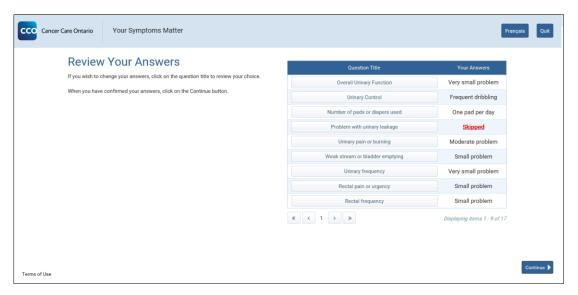
New EPIC Question

The **EPIC** assessment has a new question that will be displayed to the Patient:



Question Optionality

All questions in the **EPIC** survey are 100% optional and the patient can skip responding to them if so desired. Skipped questions are marked 'Skipped' in the review page:



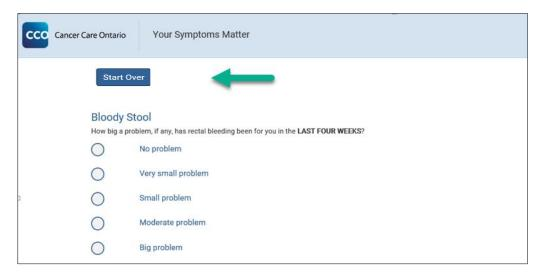
Usability Features for Patients

User interaction with assessments

Patients who are deemed eligible (i.e. satisfy the <u>trigger criteria</u>) for completing the **EPIC** assessment will be able to do so in the same way they are currently allowed to complete any of the existing surveys offered by *Your Symptoms Matter*.

Easy navigation to the Pre-assessment questionnaire

Every question page of the **EPIC** assessment will have a direct link to the Pre-assessment questionnaire. This link is situated on the top left of the screen (under the *Your Symptoms Matter* banner) labelled as "Start Over":



Continuing Features for Patients

Patients will continue to have the same features available for the added surveys that are available for current assessments. This includes:

- 1. Printout of scores and trends
- 2. Review pages
- 3. French language support
- 4. Session timeout for inactivity
- 5. Manual Exit from Your Symptoms Matter

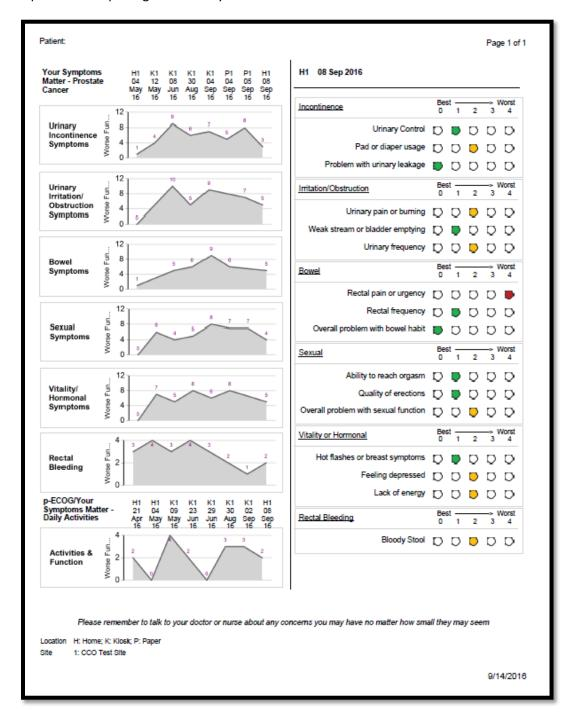
EPIC Patient Printout Guide

Overview

Each facility is required to designate a Primary Contact to oversee all implementation activities and act as a single point of contact with the CCO *Your Symptoms Matter* Project Team for the duration of this project.

End of Survey Report

For Patients completing EPIC survey, the end of Survey report will have both EPIC and PRFS data- below is a screenshot of the report. The ESAS end of survey report will remain unchanged and will be provided to those patients completing ESAS survey.



EPIC HL7 Specification.

Similar to ESAS and PRFS, HL7 ORU messages for EPIC survey will be provided for sites to send and receive EPIC symptom scores. The attached specification details the changes needed to the ORU message to support EPIC survey score



Appendix A: EPIC Trigger Conditions

