

#### **Disclaimer**

The pathway map is intended to be used for informational purposes only. The pathway map is not intended to constitute or be a substitute for medical advice and should not be relied upon in any such regard. Further, all pathway maps are subject to clinical judgment and actual practice patterns may not follow the proposed steps set out in the pathway map. In the situation where the reader is not a healthcare provider, the reader should always consult a healthcare provider if he/she has any questions regarding the information set out in the pathway map. The information in the pathway map does not create a physician-patient relationship between Ontario Health (Cancer Care Ontario) and the reader.



Pathway Map Preamble

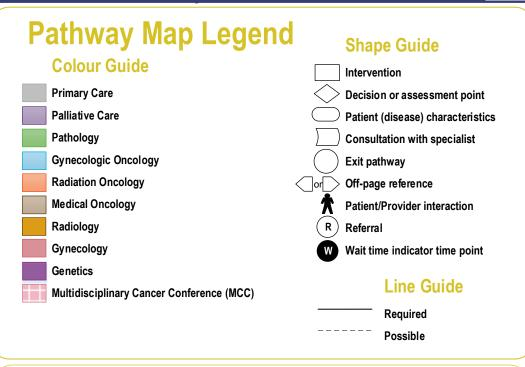
# **Target Population**

Women presenting with epithelial ovarian cancer

# **Pathway Map Considerations**

- For more information about the optimal organization of gynecologic oncology services in Ontario refer to EBS #4-11
- The staging system used throughout the Ovarian Cancer Treatment Pathway is the 2014 FIGO staging system.
- Primary care providers play an important role in the cancer journey and should be informed of relevant tests and consultations. Ongoing care with a primary care provider is assumed to be part of the pathway map. For patients who do not have a primary care provider, <u>Health Care Connect</u>, is a government resource that helps patients find a doctor or nurse practitioner.
- Throughout the pathway map, a shared decision-making model should be implemented to enable and encourage patients to play an active role in the management of their care. For more information see <u>Person-Centered Care Guideline</u> and <u>EBS #19-2 Provider-Patient Communication\*</u>
- Hyperlinks are used throughout the pathway map to provide information about relevant Ontario Health (Cancer Care Ontario) tools, resources and guidance documents.
- The term 'healthcare provider', used throughout the pathway map, includes primary care providers and specialists, e.g. family doctors, nurse practitioners, gynecologists, midwives and emergency physicians.
- For more information on Multidisciplinary Cancer Conferences visit <u>MCC Tools</u>
- For more information on wait time prioritization, visit: <u>Surgery</u>
- Clinical trials should be considered for all phases of the pathway map.
- Psychosocial oncology (PSO) is the interprofessional specialty concerned with understanding and treating the social, practical, psychological, emotional, spiritual and functional needs and quality-of-life impact that cancer has on patients and their families. Psychosocial care should be considered an integral and standardized part of cancer care for patients and their families at all stages of the illness trajectory. For more information, visit <u>EBS #19-3\*</u>
- The following should be considered when weighing the treatment options described in this pathway map for patients with potentially life-limiting illness:
  - Palliative care may be of benefit at any stage of the cancer journey, and may enhance other types of care including restorative or rehabilitative care or may become the total focus of care
  - Ongoing discussions regarding goals of care is central to palliative care, and is an important part of the decision-making
    process. Goals of care discussions include the type, extent and goal of a treatment or care plan, where care will be provided,
    which health care providers will provide the care, and the patient's overall approach to care

\* Note. <u>EBS #19-2</u> and <u>EBS #19-3</u> are older than 3 years and are currently listed as 'For Education and Information Purposes'. This means that the recommendations will no longer be maintained but may still be useful for academic or other information purposes.



# Pathway Map Disclaimer

This pathway map is a resource that provides an overview of the treatment that an individual in the Ontario cancer system may receive.

The pathway map is intended to be used for informational purposes only. The pathway map is not intended to constitute or be a substitute for medical advice and should not be relied upon in any such regard. Further, all pathway maps are subject to clinical judgment and actual practice patterns may not follow the proposed steps set out in the pathway map. In the situation where the reader is not a healthcare provider, the reader should always consult a healthcare provider if he/she has any questions regarding the information set out in the pathway map. The information in the pathway map does not create a physician-patient relationship between Ontario Health (Cancer Care Ontario) and the reader.

While care has been taken in the preparation of the information contained in the pathway map, such information is provided on an "as-is" basis, without any representation, warranty, or condition, whether express, or implied, statutory or otherwise, as to the information's quality, accuracy, currency, completeness, or reliability.

Ontario Health (Cancer Care Ontario) and the pathway map's content providers (including the physicians who contributed to the information in the pathway map) shall have no liability, whether direct, indirect, consequential, contingent, special, or incidental, related to or arising from the information in the pathway map or its use thereof, whether based on breach of contract or tort (including negligence), and even if advised of the possibility thereof. Anyone using the information in the pathway map does so at his or her own risk, and by using such information, agrees to indemnify Ontario Health (Cancer Care Ontario) and its content providers from any and all liability, loss, damages, costs and expenses (including legal fees and expenses) arising from such person's use of the information in the pathway map.

This pathway map may not reflect all the available scientific research and is not intended as an exhaustive resource. Ontario Health (Cancer Care Ontario) and its content providers assume no responsibility for omissions or incomplete information in this pathway map. It is possible that other relevant scientific findings may have been reported since completion of this pathway map. This pathway map may be superseded by an updated pathway map on the same topic.

© Ontario Health (Cancer Care Ontario) retains all copyright, trademark and all other rights in the pathway map, including all text and graphic images. No portion of this pathway map may be used or reproduced, other than for personal use, or distributed, transmitted or "mirrored" in any form, or by any means, without the prior written permission of Ontario Health (Cancer Care Ontario).

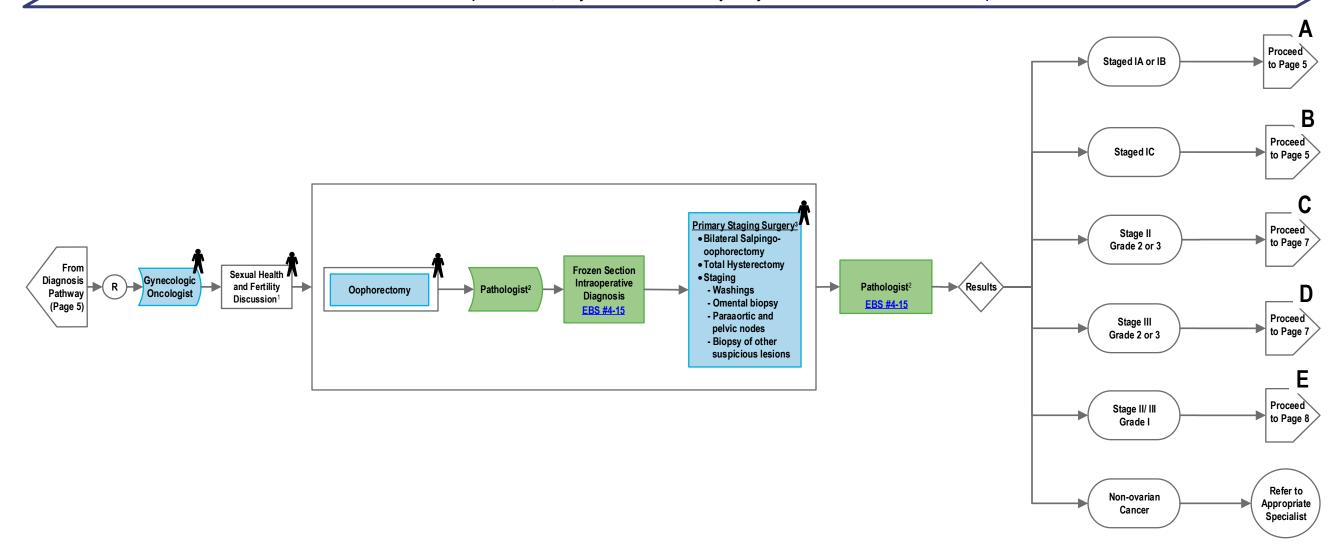
### Suspicious Pelvic Mass with No Tissue Diagnosis, Presumed Clinical Early Stage

Version 2020.01 Page 3 of 12



Screen for psychosocial needs, and assessment and management of symptoms. Click here for more information about symptom assessment and management tools

Consider the introduction of palliative care, early and across the cancer journey Click here for more information about palliative care



<sup>1</sup> Discussion to be individualized for each patient; however, may include the following: age, fertility preservation, hormone replacement therapy, referral for infertility consultation, etc <sup>2</sup> Pathologists with a specialty or special interest in gynecologic pathology.

<sup>3</sup> If appropriate, the option of fertility sparing surgery should be discussed with the patient.

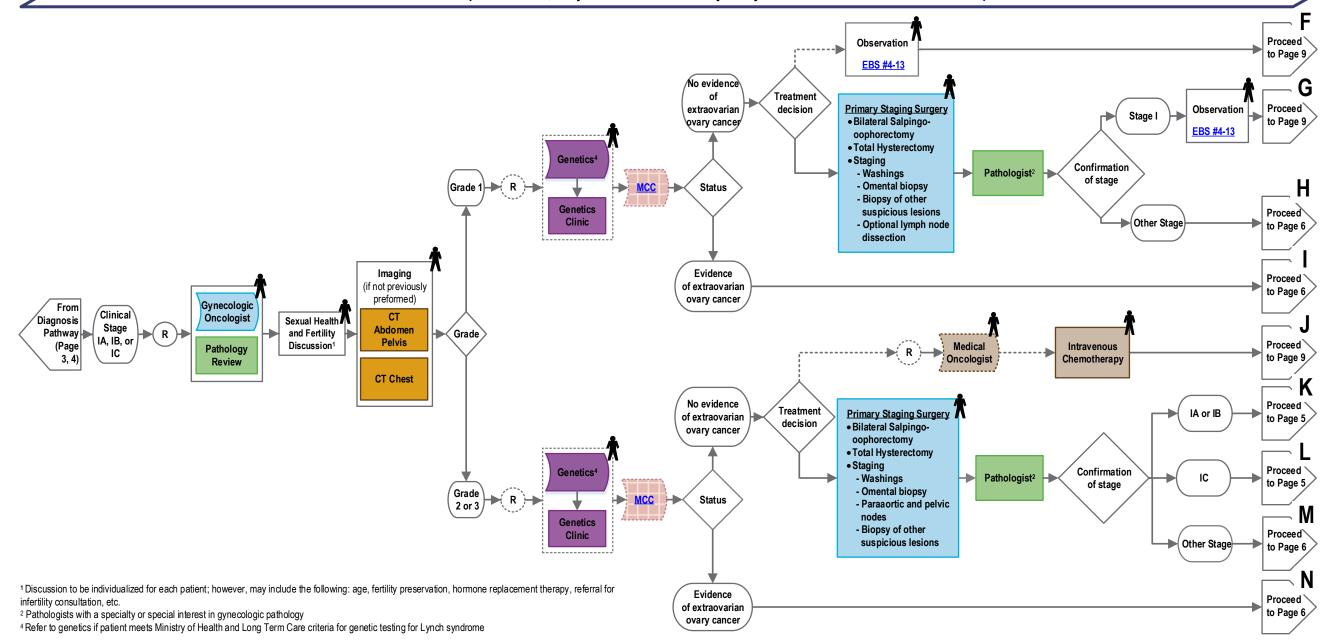
Suspicious Pelvic Mass with Tissue Diagnosis, Presumed Clinical Early Stage

Version 2020.01 Page 4 of 12

The pathway map is intended to be used for informational purposes only. The pathway map is not intended to constitute or be a substitute for medical advice and should not be relied upon in any such regard. Further, all pathway maps are subject to clinical judgment and actual practice patterns may not follow the proposed steps set out in the pathway map. In the situation where the reader is not a healthcare provider, the reader should always consult a healthcare provider if he/she has any questions regarding the information set out in the pathway map. The information in the pathway map does not create a physician-patient relationship between Ontario Health (Cancer Care Ontario) and the reader.

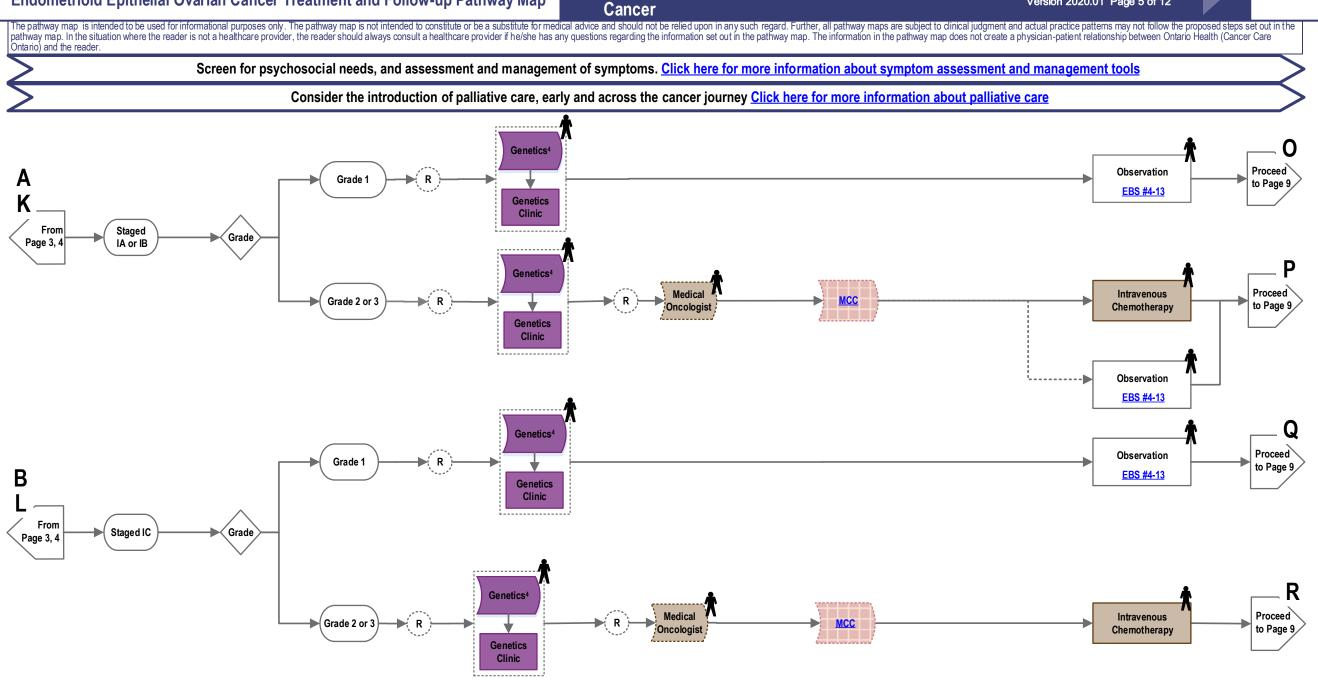
Screen for psychosocial needs, and assessment and management of symptoms. Click here for more information about symptom assessment and management tools

Consider the introduction of palliative care, early and across the cancer journey Click here for more information about palliative care



## Staged IA, IB, IC Endometrioid Epithelial Ovarian

Version 2020.01 Page 5 of 12



<sup>4</sup> Refer to genetics if patient meets Ministry of Health and Long Term Care criteria for genetic testing for Lynch syndrome

### Advanced Stage Endometrioid Epithelial Ovarian

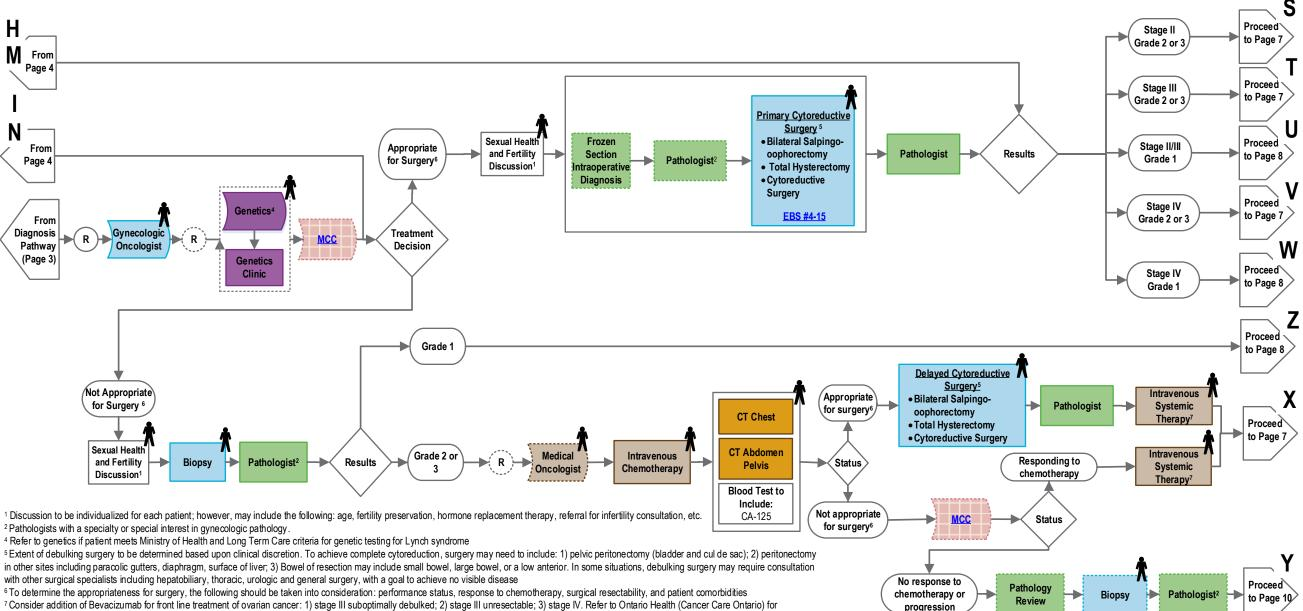
Version 2020.01 Page 6 of 12

The pathway map is intended to be used for informational purposes only. The pathway map is not intended to constitute or be a substitute for medical advice and should not be relied upon in any such regard. Further, all pathway maps are subject to clinical judgment and actual practice patterns may not follow the proposed steps set out in the pathway map. In the situation where the reader is not a healthcare provider, the reader should always consult a healthcare provider if he/she has any questions regarding the information set out in the pathway map. The information in the pathway map does not create a physician-patient relationship between Ontario Health (Cancer Care Ontario) and the reader.

Cancer

Screen for psychosocial needs, and assessment and management of symptoms. Click here for more information about symptom assessment and management tools

Consider the introduction of palliative care, early and across the cancer journey Click here for more information about palliative care



<sup>7</sup> Consider addition of Bevacizumab for front line treatment of ovarian cancer: 1) stage III suboptimally debulked; 2) stage III unresectable; 3) stage IV. Refer to Ontario Health (Cancer Care Ontario) for appropriate Bevacizumab Eligibility Form.

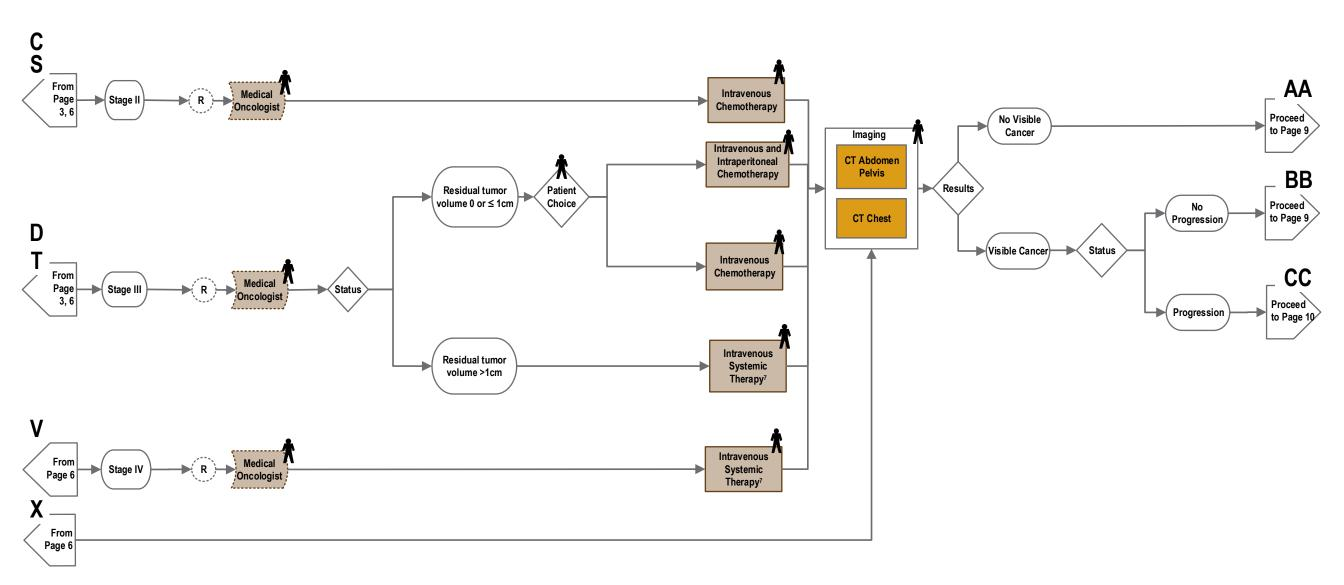
#### Advanced Stage: Grade 2 or 3 Endometrioid Epithelial Ovarian Cancer

Version 2020.01 Page 7 of 12

The pathway map is intended to be used for informational purposes only. The pathway map is not intended to constitute or be a substitute for medical advice and should not be relied upon in any such regard. Further, all pathway maps are subject to clinical judgment and actual practice patterns may not follow the proposed steps set out in the pathway map. In the situation where the reader is not a healthcare provider, the reader should always consult a healthcare provider if he/she has any questions regarding the information set out in the pathway map. The information in the pathway map does not create a physician-patient relationship between Ontario Health (Cancer Care Ontario) and the reader.

Screen for psychosocial needs, and assessment and management of symptoms. Click here for more information about symptom assessment and management tools

Consider the introduction of palliative care, early and across the cancer journey Click here for more information about palliative care



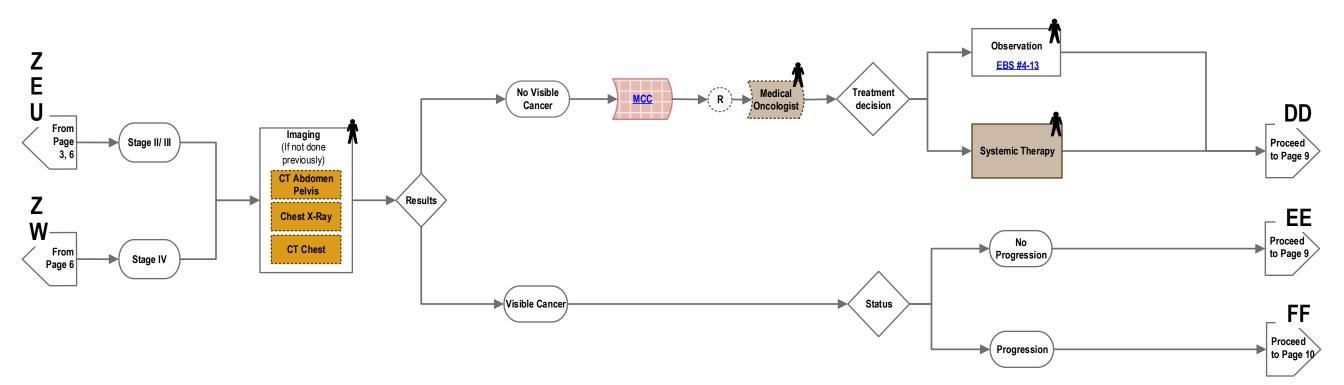
#### Advanced Stage: Grade 1 Endometrioid Epithelial Ovarian Cancer

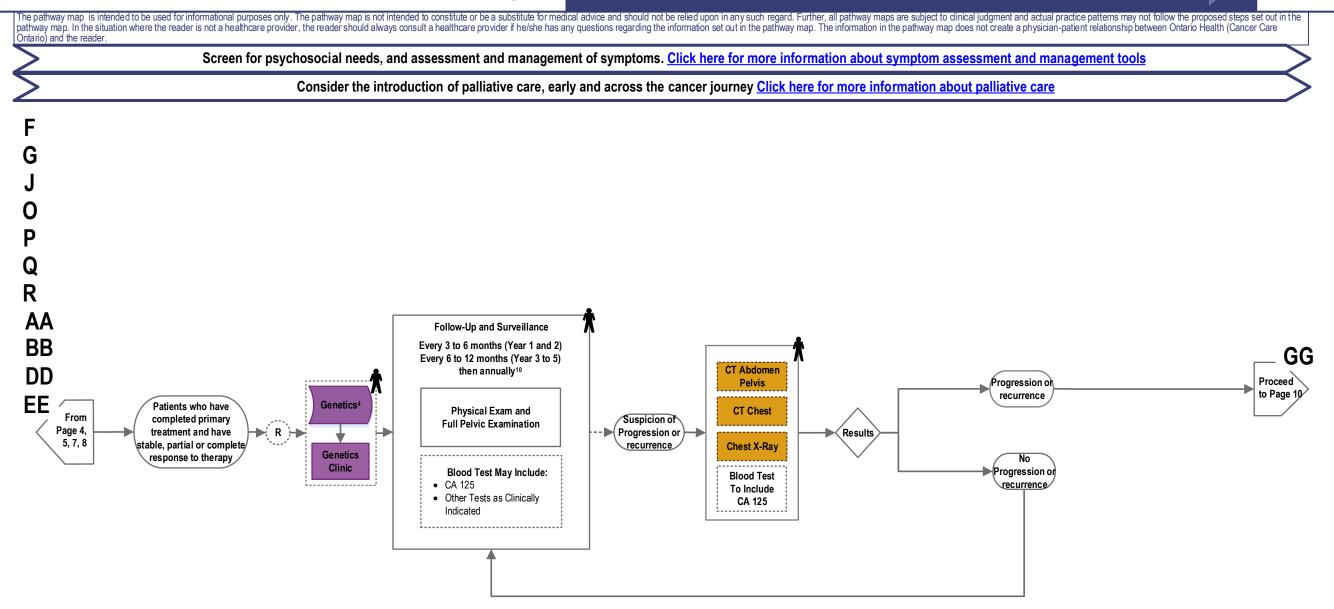
Version 2020.01 Page 8 of 12

The pathway map is intended to be used for informational purposes only. The pathway map is not intended to constitute or be a substitute for medical advice and should not be relied upon in any such regard. Further, all pathway maps are subject to clinical judgment and actual practice pathems may not follow the proposed steps set out in the pathway map. In the situation where the reader is not a healthcare provider, the reader should always consult a healthcare provider if he/she has any questions regarding the information set out in the pathway map. The information in the pathway map does not create a physician-patient relationship between Ontario Health (Cancer Care Ontario) and the reader.

Screen for psychosocial needs, and assessment and management of symptoms. Click here for more information about symptom assessment and management tools

Consider the introduction of palliative care, early and across the cancer journey Click here for more information about palliative care

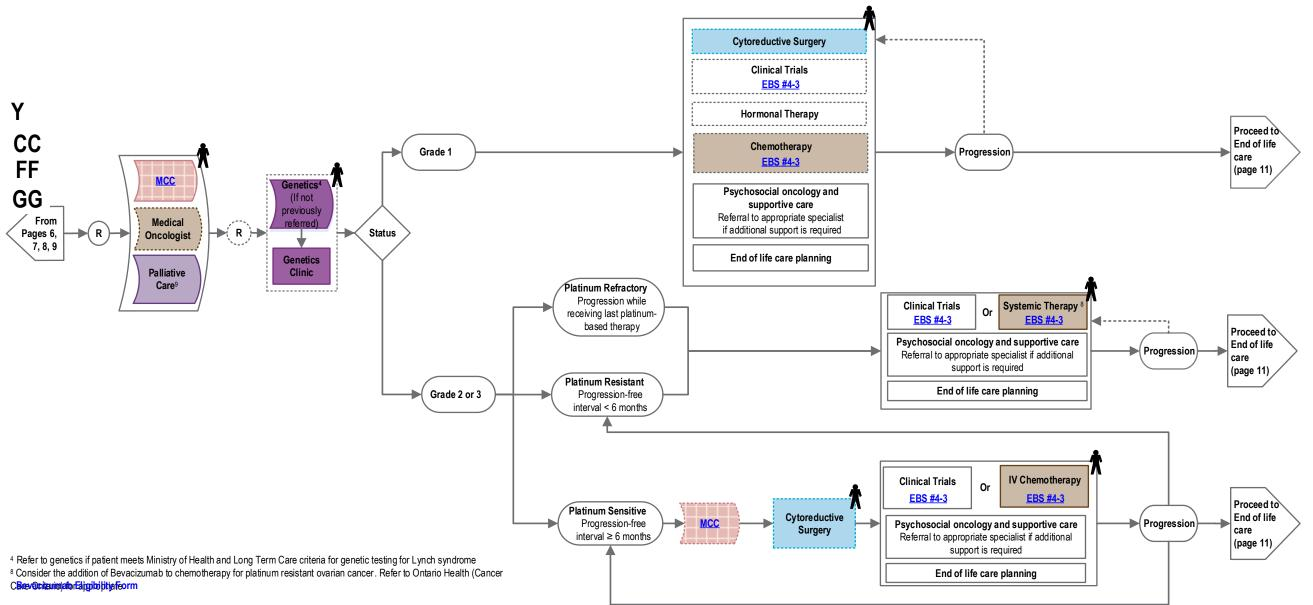




The pathway map is intended to be used for informational purposes only. The pathway map is not intended to constitute or be a substitute for medical advice and should not be relied upon in any such regard. Further, all pathway maps are subject to clinical judgment and actual practice patterns may not follow the proposed steps set out in the pathway map. In the situation where the reader is not a healthcare provider, the reader should always consult a healthcare provider if he/she has any questions regarding the information set out in the pathway map. The information in the pathway map does not create a physician-patient relationship between Ontario Health (Cancer Care Ontario) and the reader.

Screen for psychosocial needs, and assessment and management of symptoms. Click here for more information about symptom assessment and management tools

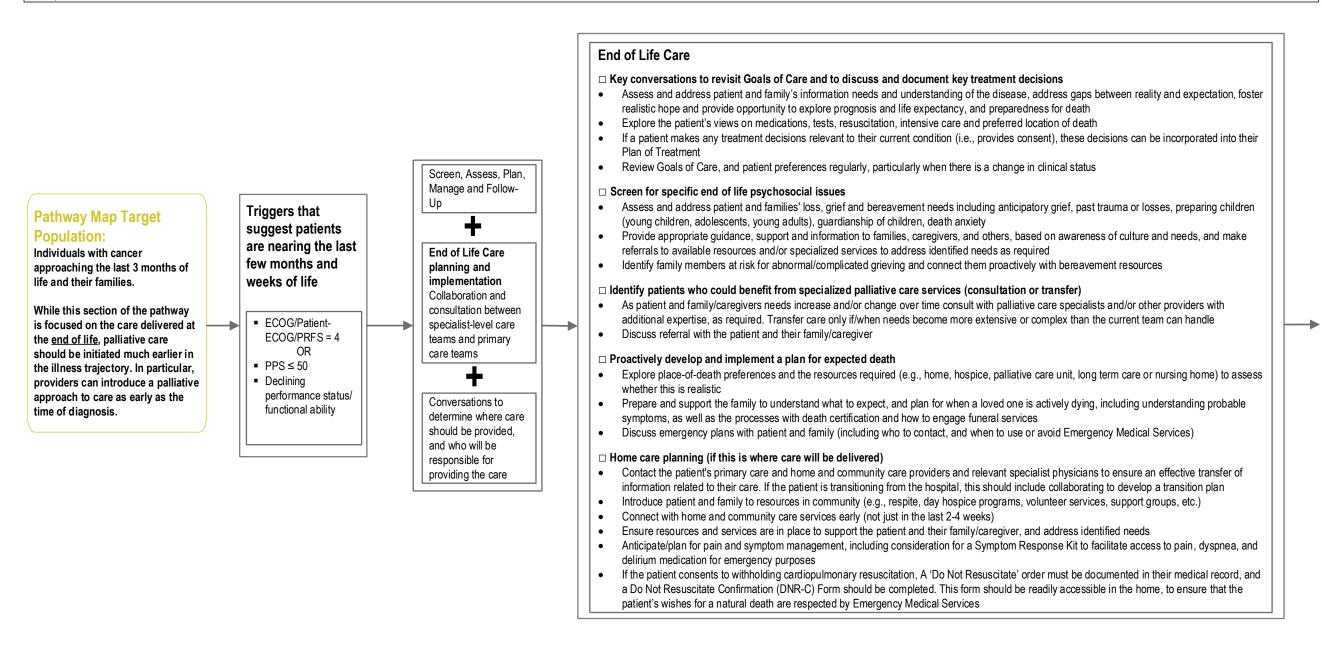
Consider the introduction of palliative care, early and across the cancer journey Click here for more information about palliative care



<sup>9</sup> For more information about early palliative care for advanced cancer refer to Zimmermann et al., (2014) Early palliative care for patients with advanced cancer: a cluster-randomized controlled trial. Lancet, 383(9930), 1721-30.

### End of Life Care

The pathway map is intended to be used for informational purposes only. The pathway map is not intended to constitute or be a substitute for medical advice and should not be relied upon in any such regard. Further, all pathway maps are subject to clinical judgment and actual practice patterns may not follow the proposed steps set out in the pathway map. In the situation where the reader is not a healthcare provider, the reader should always consult a healthcare provider if he/she has any questions regarding the information set out in the pathway map. The information in the pathway map does not create a physician-patient relationship between Ontario Health (Cancer Care Ontario) and the reader.



The pathway map is intended to be used for informational purposes only. The pathway map is not intended to constitute or be a substitute for medical advice and should not be relied upon in any such regard. Further, all pathway maps are subject to clinical judgment and actual practice patterns may not follow the proposed steps set out in the pathway map. In the situation where the reader is not a healthcare provider, the reader should always consult a healthcare provider if he/she has any questions regarding the information set out in the pathway map. The information in the pathway map does not create a physician-patient relationship between Ontario Health (Cancer Care Ontario) and the reader.

